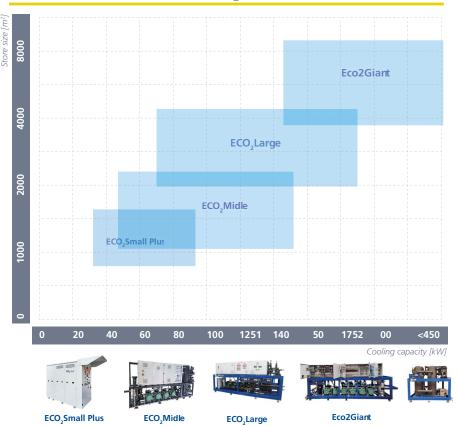


MT from 50 to 450 [kW]
LT from 10 to 150 [kW]





## Range of Power Packs CO<sub>2</sub>



- System of overfeeding of evaporators on both MT and LT coldrooms and cabineets.
- Average of 13% energy saving.
- Short pay back time.
- Anti liquid protection.
- Combined onboard FTE 2.0 system available
- Easy maintenance concept



## Probably the most simple overfeeding solution on the market !"

## Advantages of EPTA's FTE solution:

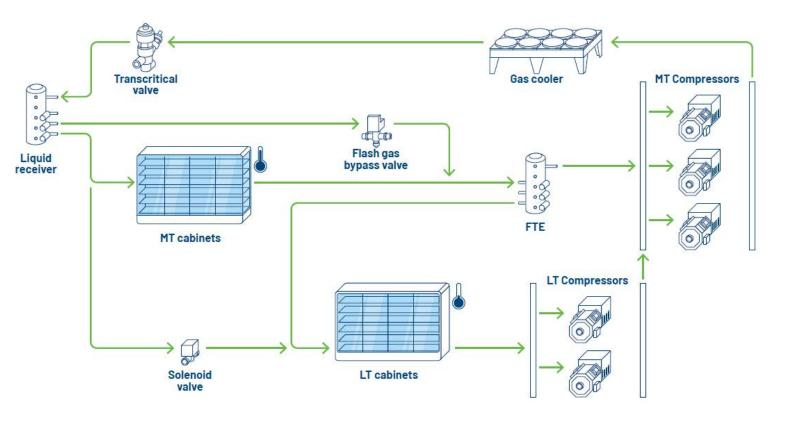
- Savings no matter the climate is.
- Saving 365 d/year and 24/24 h.
- Savings by increasing evaporating temperature.
- Easy to start up.
- Easy to install.
- Easy to maintain. (no additive filter or maintenance)
- Compatible with all regulation brands.
- No specific component. (works with solenoid valves and level sensors, no ejector needed)
- High safety: protect compressors from liquid damages, limit ice formation on evaporators and oil recovery management.
- Easy training of technicians.

### Requirements for this solution:

- Booster system with at least 15% LT capacity vs MT capacity.
- 5 expansion valves on LT side as a minimum.
- Separated liquid lines for LT and MT evaporators.



# Probably the most simple overfeeding solution on the market !"



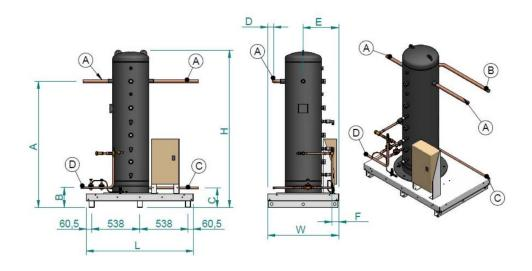
Pressure service	
High pressure	120 bar
Suction MT	45/53/60 bar
Suction BT	30/60 bar
Suction ETE	100 bar
Suction Liquid line	45/53/60 bar
Oil circuit	120 bar
Installation	Indoor or outdoor version



### **Dimensions**

### **INDOOR VERSION**

#### FTE DIMENSIONS WITHOUT CASING



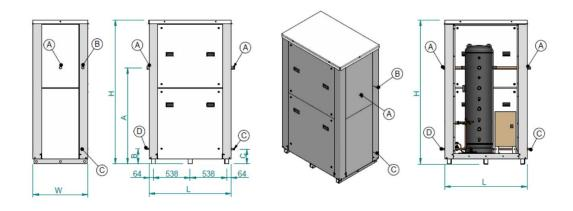
### **Specifications**

Receiver model		FTE 115LT	FTE 180LT
Volume	(l)	115	180
Length (L)	(mm)	1197	1197
Width (W)	(mm)	795	795
Max height (H)	(mm)	1790	1790
A	(mm)	1420	1420
В	(mm)	220	220
С	(mm)	220	220
D	(mm)	70	70
E	(mm)	395	395
F	(mm)	70	70
Casing diameter	(mm)	Ø 323.9	Ø406.4
Inlet Diam. of Flash gas or MT Suction pipes from MT cabinets (A)	(mm)	2xØ35x1.5 Copper	2xØ35x1.5 Copper
Outlet diam. of pipe to pack (MT suction) (B)	(mm)	Ø35x1.5 Copper	Ø 1"5/8 K65
Inlet Diam. of liquid line from pack receiver (C)	(mm)	Ø22x1.5 Copper	Ø22x1.5 Copper
Outlet Diam. of liquid line supplying LT cabinets (D)	(mm)	Ø22x1.5 Copper	Ø22x1.5 Copper
Number of safety valves	(pcs)	2	2
Safety valve setting	(bar)	45	45
Dry weight	(kg)	216	275



### **Dimensions**

### **OUTDOOR VERSION**



### Specifications (PS 45bar)

Modello del		FTE 110LT	FTE 165LT	FTE 250LT
ricevitore				
Volume	(I)	110	165	250
Lunghezza (L)	(mm)		1205	
Larghezza (W)	(mm)		808	
Altezza max (H)	(mm)		2110	
Peso (a secco)	(kg)	445	430	480

### Specifications (PS 60bar)

Receiver model		FTE 110LT	FTE 165LT	FTE 200LT	FTE 250LT	
Volume	(1)	110	165	200	250	
Length (L)	(mm)	1205				
Width (W)	(mm)	808				
Max height (H)	(mm)	2110				
Dry weight	(kg)	445	520	555	605	